Guide to Folding Types


Within the eight broad folding families there are dozens of variations of styles, some simple and others as complicated as origami. Shown here is a sampler of styles, color-coded by family and ranked in terms of complexity. Although there are too many variables to provide a reliable cost comparison, it can generally be assumed that the more difficult the fold, the longer the production time and greater the cost. For a detailed explanation of all folding styles within each folding family and how the folds are achieved, we recommend the book, *FOLD:* The Professional's Guide to Folding, available from foldfactory.com.



4-Page Standard Level 1



Reverse Accordion with Fold-in



Double Gate Level 3



Letter Fold Level 1



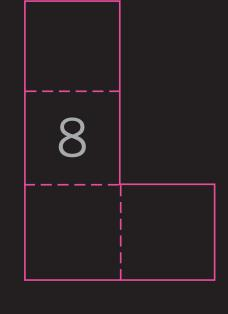
Double Parallel into Double Parallel




Front Opening Triple Parallel Level 3




Letter into Roll Level 3




L-Cross Specialty




Back Opening Double Parallel with Outside Short Fold Level 2



Vertical Letter with Exposed Flap Level 1



Front-Opening Double Parallel Level 1




Tent with Short Fold


Level 1




2-Story Map Level 3




Asymmetrical Roll Level 3



8-Page Broadside Level 1




Semi-Gate



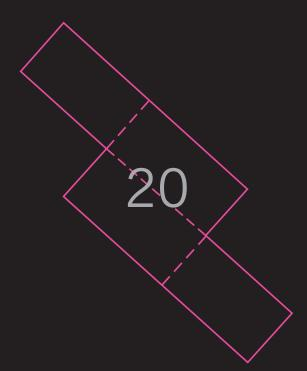
Iron Cross Fold



Triple Parallel Accordion Level 2



Reverse Roll with Short Inside Fold Level 2




Checkbook




Accordion into Accordion



Angled Accordion Level 2




Roll Fold Level 1




Gate Fold




Gate into Double Parallel



Wrapped Accordion Level 3



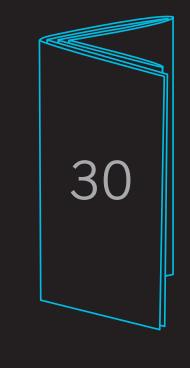
Triangle



3-Story Map Level 3




Letter into Accordion




Double Parallel with Center Fold Level 2

36



Open Gate




Broadside Letter

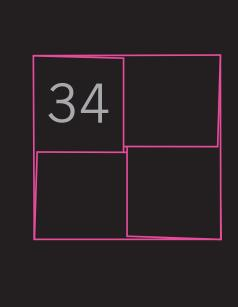
Level 2

38


Gate into Gate




Accordion with Fold-In Level 2




Box Top Specialty



Accordion Level 1




Double Parallel Gate Double Accordion Map Level 3

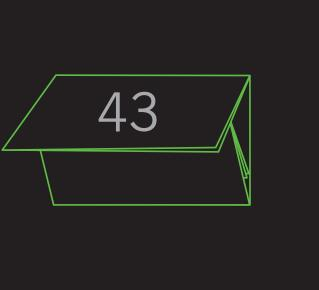


10-page Parallel Level 3


with Outside Short Fold


Level 2



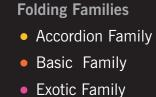


Broadside Vertical Roll Level 2





4-page Pop-up





Parallel Family

Poster Family Roll Family

Fold Complexity Levels

Level 1 – standard, easy set up on the folding machine, fast machine running speed. **Level 2** – moderate makeready,

possibly slower folding machine speed, some special considerations. **Level 3** – longer and more difficult makeready, possibly requires special machinery,

slower folding speed, need for greater bindery expertise. **Specialty** – unconventional, possibly involves hand-folding, special equipment, processes and considerations, extra production time, may require services of a specialty bindery.